KL14 Differential Pressure Transmitter

Outline

This differential pressure transmitter is equipped with a high-sensitivity and high-precision silicon diaphragm sensor.

It can be used mainly for monitoring the filter for clean-room/bio-clean room, etc. and controlling the pressure in the rooms.

- Monitoring of indoor pressure such as clean room, etc.
- \bigcirc Detection of air conditioner filter clogging.

Features

- •High-precision and high-reliance capacitance-type sensor is equipped.
- •Both surface mounting and DIN rail mounting are available.
- •Easy wiring by pluggable connector prevents miswiring.
- •ON/OFF status is displayed LED.



CE

Features of sensor

Silicon capacitance (SC) Sensor

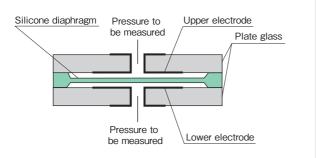
Because of its simple construction designed with moving parts fewer than ever, combined with a fine, micro silicone diaphragm, the sensor is very resistant to vibrations and shocks.



Attachment method



Surface mounting: 35 mm DIN rail mounting





Conduit mounting kit (Option) is available.

NAGANO KEIKI

Specifications

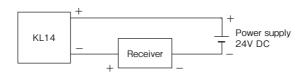
Item	Description
Fluid	Dry air, Nitrogen gas
Operating condition	Free from combustible gas or liquid causing fire/explosion under normal condition
Туре	Surface mounting (DIN rail)
Differential pressure range	0 to 50 Pa → 5 kPa, \pm 50 Pa → \pm 2 kPa
Output signal	4 to 20mA DC 2 wire system
Power supply (Load resistance)	12V DC (0Ω) to 36V DC (1091Ω) Refer to Power Supply Voltage - Loop Resistance Graph.
Allowable maximum pressure	Single withstand pressure 100kPa Double withstand pressure 100kPa
Accuracy	$\pm 0.8\%$ F.S. incl. linearity and hysteresis
Positioning error	±1%F.S. Maximum (Range of 250 Pa and under) Calibration in vertical position at shipping
Fitting	ϕ 5 Barb type, Rc1/8 *1
Gas contact parts material	Glass, Aluminum, Silicon, PBT resin, Brass
Temperature coefficient	±0.06%F.S./°C
Compensated temp. range	2 to 55°C (No freezing)
Operating temperature limits	-15 to 70°C (No freezing, no condensation)
Storage temperature range	-40 to 80°C (No freezing, no condensation)
Operating humidity limits	10 to 80%RH (No condensation)
Response	250 ms
Chassis material	ABS Resin, Incombustibility (UL94-5VA)
Casing protection structure	Indoor use
Weight	Approx. 80g
CE Compliance *2	Applicable Directive: 89/336/EEC Applicable Standards: EN61326:1997; EN61326/A1:1998; EN61326/A2:2001; EN61326/A3:2003 (EMI Class B / EMS Annex A, F)

*1 For Rc1/8 fitting, please contact us. It becomes the lot production counterparts.
*2 Please connect supply of electric power net that doesn't receive the influence of the excess voltage by the thunder.

It is not possible to use as safety accessories.

Wiring

2 wire system (4 to 20mA DC)



Loop resistance

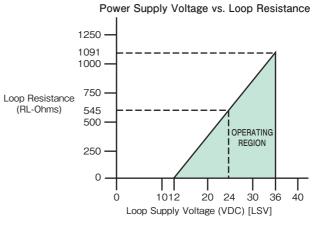
[Loop Resistance]

To Determine minimum loop supply voltage: LSV (min)=12 VDC + [0.022 (A) \times RL (Ω)] Where: LSV = Loop Supply Voltage (VDC)

 $RL = Loop Resistance (Rs + Rw) (\Omega)$

Rs = Sense Resistance (Ω)

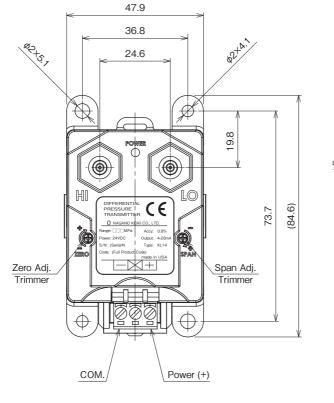
Rw = Wiring Resistance (Ω)



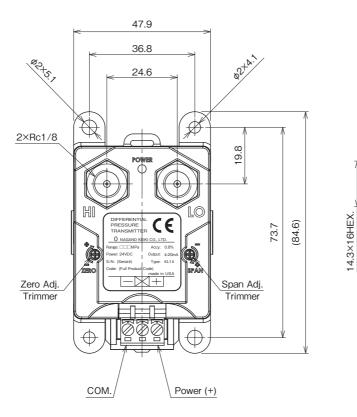
KL14 Differential Pressure Transmitter

Dimensions 1

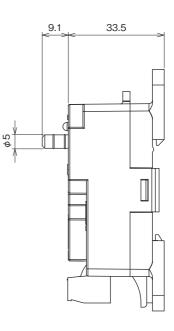
Unit: mm



(KL14-201)



(KL14-261)



8.9

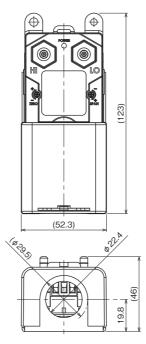
33.5

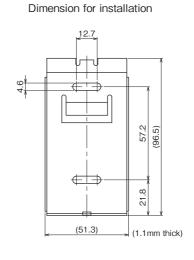
KL14 Differential Pressure Transmitter

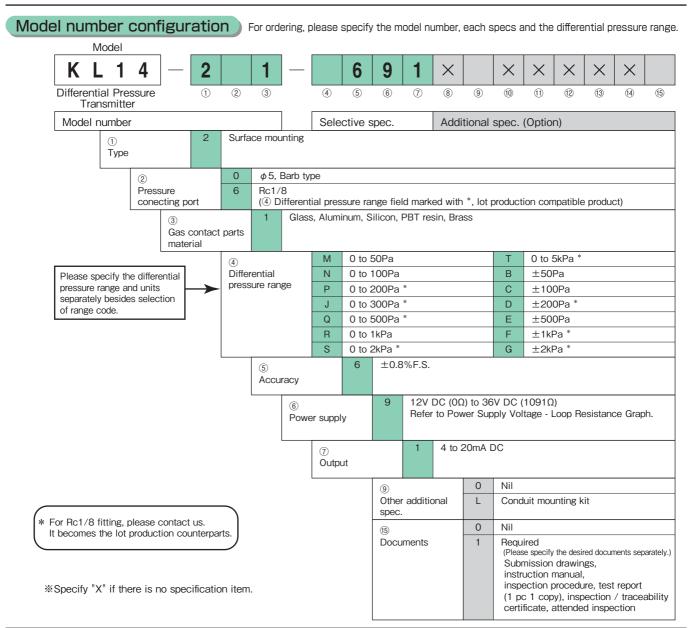
Dimensions 2

Conduit mounting kit (Option)

[KL14-201]







Unit: mm